

Customer:

SOEKS Limited Liability Company

Altuflevskoye shosse,h.48,bld.1pr.1,room39 Moscow,127566 Russia

EMC test report



SOEKS Limited Liability Company
Nitrate testing device
NUC-019-1



This test report may not be copied or published in a part without the written authorization of the accreditation agency and/or EMV TESTHAUS GmbH Revision: 1.3



EMV TESTHAUS GmbH

Gustav-Hertz-Straße 35 94315 Straubing Tel.: +49 9421 56868-0 Fax: +49 9421 56868-100

Accreditation:



Location of Testing:

EMV **TESTHAUS** GmbH Gustav-Hertz-Straße 35 94315 Straubing

The technical accuracy is guaranteed through the quality management of the EMV **TESTHAUS** GmbH.



EMV TESTHAUS GmbH Gustav-Hertz-Straße 35 94315 Straubing Germany Revision: 1.3 SOEKS Limited Liability Company Nitrate testing device NUC-019-1

130504-AU01+E02

Page 2 of 24

Table of contents

1.	Test regulation	4
2.	Equipment under test	8
3.	Test configuration and mode of operation	10
4.	Measurement of radiated emission	11
5.	Electrostatic discharge immunity test	15
6.	Radiated, radio-frequency, electromagnetic field immunity test	19
7.	Measurement uncertainty	23
8.	Summary	24



EMV **TESTHAUS** GmbH Gustav-Hertz-Straße 35 94315 Straubing Germany Revision: 1.3 SOEKS Limited Liability Company Nitrate testing device NUC-019-1

1. Test regulation

Emission

EN 55011:2009 +A1:2010 Industrial, scientific and medical (ISM) radio-frequency - Radio disturbance

characteristics -

Limits and methods of measurement

☑ Group 1

Group 1 contains all ISM equipment in which there is intentionally generated and/or used conductively coupled radio-frequency energy which is necessary for the internal functioning of the equipment

itself.

☐ Group 2

Group 2 contains all ISM equipment in

which radio-frequency energy is intentionally generated and/or used in the

form of electromagnetic radiation for the treatment of material, and spark erosion

equipment.

☐ Class A

Class A equipment is equipment suitable for use in all establishments other than domestic and those directly connected to a low voltage power supply network which supplies buildings used for domestic

purposes.

☑ Class B:

Class B equipment is equipment suitable for use in domestic establishments and in establishments directly connected to a low voltage power supply network which supplies buildings used for domestic

purposes.



Includes the following tests:

EN 55011:2009 +A1:2010 Measurement of the conducted disturbance at

mains ports in a frequency range from 150 kHz to

30 MHz.

Measurement of radiated disturbance in a frequency range from 30 MHz to 1 GHz.

Emission in the frequency range of \leq 2 kHz:

EN 61000-3-2:2006 Harmonic current emissions

(equipment input current ≤ 16 A per phase)

EN 61000-3-3:1995

+ A1:2001

Limitation of voltage fluctuations and flicker in lowvoltage supply systems for equipment with rated

current ≤ 16 A

Deviation of regulations and standards: No



EMV **TESTHAUS** GmbH Gustav-Hertz-Straße 35 94315 Straubing Germany Revision: 1.3 SOEKS Limited Liability Company Nitrate testing device NUC-019-1

130504-AU01+E02

Page 5 of 24

Susceptibility

EN 61326-1:2006 Electrical equipment for measurement, control

and laboratory use- EMC requirements -

Part 1: General requirements.

Includes Basic EMC Publications:

EN 61000-4-2:1995 Testing and measurement techniques - + A1:1998 + A2:2001 Electrostatic discharge immunity test.

EN 61000-4-3:2002 Testing and measurement techniques -

Radiated, radio frequency, immunity test.

EN 61000-4-4:2004 Testing and measurement techniques -

Electrical fast transient (EFT)/burst immunity test.

EN 61000-4-5:1995 Testing and measurement techniques -

+ A1:2001 Surge immunity test.

EN 61000-4-6:1996 Testing and measurement techniques -

+ A1:2001 Immunity to conducted disturbances, induced by

radio-frequency fields.

EN 61000-4-8:1993 Testing and measurement techniques -

+ A1:2001 Power frequency magnetic field immunity test.

EN 61000-4-11:2004 Testing and measurement techniques -

Voltage dips, short interruptions and voltage

variations immunity tests.

Deviation of Regulation and Standards: No



EMV **TESTHAUS** GmbH Gustav-Hertz-Straße 35 94315 Straubing Germany Revision: 1.3 SOEKS Limited Liability Company Nitrate testing device NUC-019-1

130504-AU01+E02

Page 6 of 24

Not applied tests:

+ A1:2001

EN 55011:2009 +A1:2010 Measurement of the conducted disturbance at

mains ports in a frequency range from 150 kHz

to 30 MHz.

EN 61000-3-2:2006 Harmonic current emissions

(equipment input current ≤ 16 A per phase)

EN 61000-3-3:1995 Limitation of voltage fluctuations and flicker in low-

voltage supply systems for equipment with rated

current ≤ 16 A

EN 61000-4-4:2004 Testing and measurement techniques -

Electrical fast transient (EFT)/burst immunity test.

EN 61000-4-5:1995 Testing and measurement techniques -

+ A1:2001 Surge immunity test.

EN 61000-4-6:1996 Testing and measurement techniques -

+ A1:2001 Immunity to conducted disturbances, induced by

radio-frequency fields.

EN 61000-4-11:2004 Testing and measurement techniques -

Voltage dips, short interruptions and voltage

variations immunity tests.

Remark: The EUT is battery powered.

EN 61000-4-8:1993 Testing and measurement techniques -

+ A1:2001 Power frequency magnetic field immunity test.

Remark: Only for equipment containing devices susceptible to

magnetic fields.



2. Equipment under test

Product type: Nitrate testing device

Model name: NUC-019-1

Serial number: N/A

Manufacturer: SOEKS Limited Liability Company



EMV TESTHAUS GmbH Gustav-Hertz-Straße 35 94315 Straubing Germany Revision: 1.3 SOEKS Limited Liability Company Nitrate testing device NUC-019-1

130504-AU01+E02

Page 8 of 24

Photo documentation



Picture 1: Equipment under test



EMV **TESTHAUS** GmbH Gustav-Hertz-Straße 35 94315 Straubing Germany Revision: 1.3 SOEKS Limited Liability Company Nitrate testing device NUC-019-1

3. Test configuration and mode of operation

Test configuration

Device	Model:	S/N
Nitrate testing device	NUC-019-1	N/A

Mode of operation

The EUT was tested in the following mode of operation:

Settings: measuring

Applied Software: None

Failure criterion for test of immunity from disturbances:

It was observed whether the EUT is influenced in any form or program interruptions occurred.



EMV TESTHAUS GmbH Gustav-Hertz-Straße 35 94315 Straubing Germany Revision: 1.3 SOEKS Limited Liability Company Nitrate testing device NUC-019-1

130504-AU01+E02

Page 10 of 24

4. Measurement of radiated emission

according to EN 55011 Group 1 Class B

Procedure of radiated emission measurement:

- ☑ Scan with max-peak detector in 3 m CDC
- ☑ Final CISPR measurement with quasi peak detector on 10m open area test site

Location of measurement

Description	Manufacturer	Inventory No.
CDC	Albatross Projects	E00026
Open area test site	EMV TESTHAUS GmbH	E00354

Measurement equipment

	Description	Manufacturer	Inventory No.
$\overline{\mathbf{V}}$	ESCI (CDC)	Rohde & Schwarz	E00001
	ESU26	Rohde & Schwarz	W00002
V	ESCS 30 (OATS)	Rohde & Schwarz	E00003
V	VULB 9160 (CDC)	Schwarzbeck	E00011
V	VULB 9163 (OATS)	Schwarzbeck	E00012

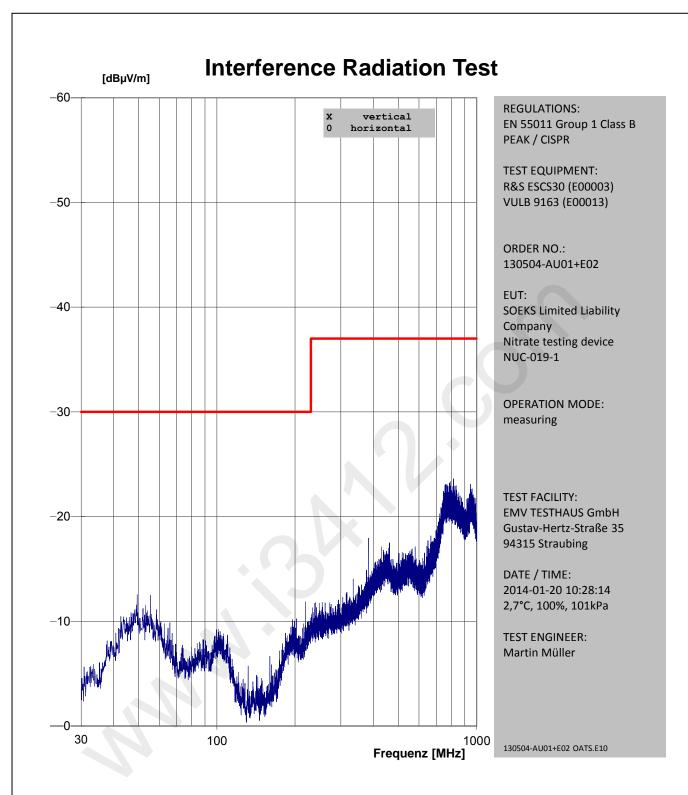
Test related measurement inaccuracies have to be taken into consideration when evaluating the test results.

All used test instrument as well as the test accessories are calibrated at regular intervals.



EMV TESTHAUS GmbH Gustav-Hertz-Straße 35 94315 Straubing Germany Revision: 1.3 SOEKS Limited Liability Company Nitrate testing device NUC-019-1

130504-AU01+E02



Picture 2: Measurement report of radiated emission



EMV TESTHAUS GmbH Gustav-Hertz-Straße 35 94315 Straubing Germany Revision: 1.3 SOEKS Limited Liability Company Nitrate testing device NUC-019-1

130504-AU01+E02

Page 12 of 24

Photo documentation



Picture 3: Test setup radiated emission



EMV **TESTHAUS** GmbH Gustav-Hertz-Straße 35 94315 Straubing Germany Revision: 1.3 SOEKS Limited Liability Company Nitrate testing device NUC-019-1

130504-AU01+E02

Page 13 of 24

Test result
The requirements according to EN 55011 Group 1 Class B are
☑ Kept
□ Not kept
Information about measurement uncertainty is on page 23.



EMV **TESTHAUS** GmbH Gustav-Hertz-Straße 35 94315 Straubing Germany Revision: 1.3 SOEKS Limited Liability Company Nitrate testing device NUC-019-1

5. Electrostatic discharge immunity test

according to EN 61000-4-2

Location of measurement

Description	Manufacturer	Inventory No.
Shielded chamber	Siemens - Matsushita	E00107

Measurement equipment

	Description	Manufacturer	Inventory No.
	ESD 3000	EMC Partner	E00040
$\overline{\mathbf{A}}$	NSG 435	Teseq	E00412
V	VCP	EMV TESTHAUS GmbH	E00047
V	HCP	EMV TESTHAUS GmbH	E00048

Test related measurement inaccuracies have to be taken into consideration when evaluating the test results.

All used test instrument as well as the test accessories are calibrated at regular intervals.



EMV TESTHAUS GmbH Gustav-Hertz-Straße 35 94315 Straubing Germany Revision: 1.3 SOEKS Limited Liability Company Nitrate testing device NUC-019-1

130504-AU01+E02

Page 15 of 24

Test conditions Air discharge Test voltage: 2 kV test level 1 $\overline{\mathbf{A}}$ $\overline{\mathbf{Q}}$ 4 kV test level 2 $\overline{\mathbf{V}}$ 8 kV test level 3 □ 15 kV test level 4 kV test level x Polarity: ☑ negative Discharges: ≥ 10 discharges per polarity Discharging points: screws, housing slots no discharges Contact discharge 2 kV Test voltage: test level 1 $\overline{\mathbf{A}}$ 4 kV test level 2 $\overline{\mathbf{M}}$ 6 kV test level 3 8 kV test level 4 test level x kV Polarity: ☑ negative Discharges: ≥ 10 discharges per polarity Discharging points: USB shield, direct: measuring probe no discharges indirect: HCP, VCP Climatic conditions: °C Ambient temp.: 21,9 % Relative humidity.: 32,2 Barometric pressure: kPa 97




EMV **TESTHAUS** GmbH Gustav-Hertz-Straße 35 94315 Straubing Germany Revision: 1.3 SOEKS Limited Liability Company Nitrate testing device NUC-019-1

130504-AU01+E02

Page 16 of 24

Photo documentation



Picture 4: Test setup ESD



EMV **TESTHAUS** GmbH Gustav-Hertz-Straße 35 94315 Straubing Germany Revision: 1.3 SOEKS Limited Liability Company Nitrate testing device NUC-019-1

130504-AU01+E02

Page 17 of 24

Test result			
The re	quirements according to EN 61000-4-2 are		
V	Kept		
	Not kept		
Informa	tion about measurement uncertainty is on page 23.		
Operat	ting conditions during test:		
Criterion			
☑ A	The equipment shall continue to operate as intended without operator intervention. No degradation of performance or loss of function is allowed below performance level specified by the manufacturer when the equipment is used as intended. The performance level may be replaced by a permissible loss of performance. If the minimum performance level or the permissible performance loss is not specified by the manufacturer, then either of these may be derived from the product description and documentation, and by what the user may reasonably expect from the equipment if used as intended.		
□В	After the test, the equipment shall continue to operate as intended without operator invention. No degradation of performance or loss of function is allowed, after the application of the phenomena below a performance level specified by the manufacturer, when the equipment is used as intended. The performance level may be replaced by a permissible loss of performance. During the test, degradation of performance is allowed. However, no change of operating state or stored data is allowed to persist after the test. If the minimum performance level (or the permissible performance loss) is not specified by the manufacturer, then either of these may be derived from the product description and documentation, and by what the user may reasonably expect from the equipment if used as intended.		
□ C	Loss of function is allowed, provided the function is self-recoverable, or can be restored by the operation of the controls by the user in accordance with the manufacturer's instructions. Functions, and/or information stored in non-volatile memory, or protected by a battery backup, shall not be lost.		

Comments: During the test the function of the EUT was observed. Influences in any form or program interruptions did not occur.



EMV TESTHAUS GmbH Gustav-Hertz-Straße 35 94315 Straubing Germany Revision: 1.3 SOEKS Limited Liability Company Nitrate testing device NUC-019-1

130504-AU01+E02

Page 18 of 24

6. Radiated, radio-frequency, electromagnetic field immunity test

according to EN 61000-4-3

Location of measurement

Description	Manufacturer	Inventory No.
Anechoic chamber	EMV TESTHAUS GmbH	E00100

Measurement equipment

	Model	Description	Manufacturer	Inventory
$\overline{\mathbf{V}}$	VULB 9163	Antenna 30 – 3000 MHz	Schwarzbeck	E00013
$\overline{\mathbf{V}}$	BBHA 9120E	Antenne 1000 – 2700 MHz	Schwarzbeck	E00018
$\overline{\mathbf{V}}$	SMT06	Signal Generator	Rohde & Schwarz	E00036
	COSF 3312	Power Switching Unit	Conformitas	E00037
	NRVD	Power Meter	Rohde & Schwarz	E00038
	AS0104-55/30	Amplifier 1 - 4GHz	Milmega	E00070
$\overline{\checkmark}$	BTA 0122-150W	Amplifier 9 kHz-220 MHz	Bonn	E00071
$\overline{\checkmark}$	BLWA 2010-100W	Amplifier 200-1000 MHz	Bonn	E00072
<u> </u>	NRV-Z51	Power Measuring Head	Rohde & Schwarz	E00075
	NRV-Z51	Power Measuring Head	Rohde & Schwarz	E00076

Test related measurement inaccuracies have to be taken into consideration when evaluating the test results.

All used test instrument as well as the test accessories are calibrated at regular intervals.



EMV TESTHAUS GmbH Gustav-Hertz-Straße 35 94315 Straubing Germany Revision: 1.3 SOEKS Limited Liability Company Nitrate testing device NUC-019-1

130504-AU01+E02

Page 19 of 24

Test Conditions	
Frequency range:	 Ø MHz - 1000 MHz with test level 3 ✓ 1400 MHz - 2000 MHz with test level 2 ✓ 2000 MHz - 2700 MHz with test level 1
Step size:	✓ 1 % of output frequency✓ 4 % of output frequency
Field strength:	 ✓ 1 V/m test level 1 ✓ 3 V/m test level 2 ✓ 10 V/m test level 3 ✓ V/m test level x
Modulation:	Kind of Modulation: AM Modulation factor: 80 % Modulation frequency: 1 kHz
Dwell time:	☑ 3 seconds
	☐ X seconds
Antenna polarization:	☑ vertical ☑ horizontal
Test distance:	□ 1 m ☑ 3 m
EUT position:	☐ front side ☐ rear side ☐ left side ☐ right side ☐ top ☐ bottom
Observation of EUT:	Via video camera
Climatic conditions:	Ambient temp.: 21,9 ° C Relative humidity.: 32,2 % Barometric pressure: 97 kPa




EMV **TESTHAUS** GmbH Gustav-Hertz-Straße 35 94315 Straubing Germany Revision: 1.3

SOEKS Limited Liability Company Nitrate testing device NUC-019-1

130504-AU01+E02

Page 20 of 24

Photo documentation



Picture 5: Test setup radiated immunity test



Test result			
The requirements according to EN 61000-4-3 are			
☑ Kept			
□ Not kept			
Information about measurement uncertainty is on page 23.			
Operating conditions during test:			
Criterion			
The equipment shall continue to operate as intended without operator intervention. No degradation of performance or loss of function is allowed below performance level specified by the manufacturer when the equipment is used as intended. The performance level may be replaced by a permissible loss of performance. If the minimum performance level or the permissible performance loss is not specified by the manufacturer, then either of these may be derived from the product description and documentation, and by what the user may reasonably expect from the equipment if used as intended.			
After the test, the equipment shall continue to operate as intended without operator invention. No degradation of performance or loss of function is allowed, after the application of the phenomena below a performance level specified by the manufacturer, when the equipment is used as intended. The performance level may be replaced by a permissible loss of performance. During the test, degradation of performance is allowed. However, no change of operating state or stored data is allowed to persist after the test. If the minimum performance level (or the permissible performance loss) is not specified by the manufacturer, then either of these may be derived from the product description and documentation, and by what the user may reasonably expect from the equipment if used as intended.			
C Loss of function is allowed, provided the function is self-recoverable, or can be restored by the operation of the controls by the user in accordance with the manufacturer's instructions. Functions, and/or information stored in non-volatile memory, or protected by a battery backup, shall not be lost.			

Comments: During the test the function of the EUT was observed. Influences in any form or program interruptions did not occur.



EMV TESTHAUS GmbH Gustav-Hertz-Straße 35 94315 Straubing Germany Revision: 1.3 SOEKS Limited Liability Company Nitrate testing device NUC-019-1

7. Measurement uncertainty

Standard	Description	Max. deviation	k=
EN 55011	Conducted emission AMN (150kHz to 30 MHz)	+/- 4,1 dB	2
EN 55011	Radiated emission open field (30 MHz to 300 MHz) (300MHz to 1 GHz)	+/- 5,4 dB +/- 4,7 dB	2
EN 61000-4-2	ESD	inside specification *	
EN 61000-4-3	Radiated immunity	+/- 1,8 dB ^{a.)}	1,64
EN 61000-4-4	Burst	inside specification *	
EN 61000-4-5	Surge	inside specification *	
EN 61000-4-6	Conducted immunity with CDN (150 kHz to 230 MHz)	+/- 2,4 dB ^{b.)}	1,64
EN 61000-4-6	Conducted immunity with BCI (150 kHz to 230 MHz)	+/- 2,4 dB ^{c.)}	1,64
EN 61000-4-8	Magnetic field	+/- 0,9 dB	2
EN 61000-4-11	Dips	inside specification *	2
EN 61000-3-2	Harmonic currents	+/- 0,2 % ^{d.)}	1
EN 61000-3-3	Flicker	annotation ^{e.)}	

Comment: The uncertainty stated is the expanded uncertainty obtained by multiplying the standard uncertainty by the coverage factor k. If k=2 the value of the measurands lies within the assigned range of values with a probability of 95 %.

- * The specific requirements regarding to the standard was kept
- To maintain the claimed test level with a probability of 90 % an additional test level of 38 % percent must be added.
- To maintain the claimed test level with a probability of 90 % an additional test level of 35 % percent must be added.
- To maintain the claimed test level with a probability of 90 % an additional test level of 39 % percent must be added.
- d.) Measuring uncertainty (current): +/- 0,2% (fundamental oscillation), +/- 0,2% (rated current), voltage metering +/- 0,2% of the reading. Impacts on the measuring system by the EUT are not included.
- Measuring uncertainty (flicker): dc and dmax +/- 5%, Pst +/- 8%. Impacts on the measuring system by the EUT are not included.



EMV TESTHAUS GmbH Gustav-Hertz-Straße 35 94315 Straubing Germany Revision: 1.3 SOEKS Limited Liability Company Nitrate testing device NUC-019-1

130504-AU01+E02

Page 23 of 24

8. Summary

The EMC regulations according to the marked specifications are

☑ Kept

The \underline{E} quipment \underline{u} nder \underline{T} est fulfills the general approval requirements mentioned.

□ Not kept

The \underline{E} quipment \underline{u} nder \underline{T} est does not fulfill the general approval requirements mentioned.

Straubing, January 21st, 2014

Martin Müller

Test engineer

EMV TESTHAUS GmbH

Christian Kiermeier

Technical executive

EMV TESTHAUS GmbH

